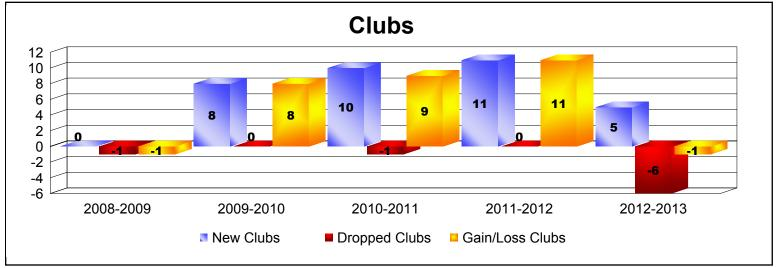
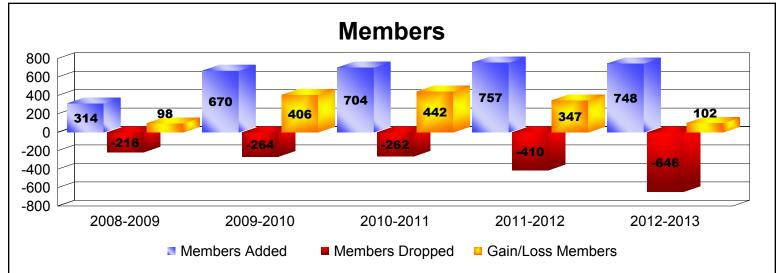
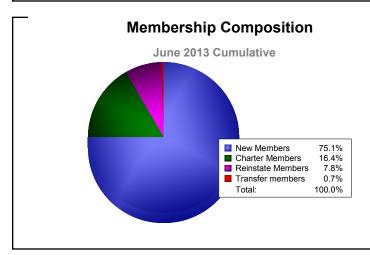
District 316 A

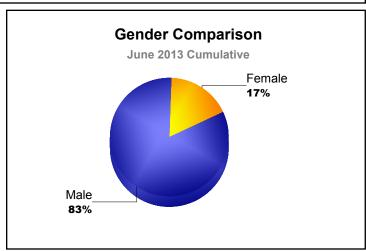
As of June 2013 Cumulative

Year	New Clubs	Dropped Clubs	Gain/ Loss Clubs	New Members	Charter Members	Reinstate Members	Transfer Members	Total Member Added	Total Members Dropped	Gain/ Loss Members
2008-2009	0	-1	-1	270	0	39	5	314	-216	98
2009-2010	8	0	8	461	171	22	16	670	-264	406
2010-2011	10	-1	9	437	251	11	5	704	-262	442
2011-2012	11	0	11	418	270	63	6	757	-410	347
2012-2013	5	-6	-1	562	123	58	5	748	-646	102
Average	7	-2	5	430	163	39	7	639	-360	279









MBR0065 Page 1 of 1 9/12/2013 11:19:21AM